

## Digital control of DC power by USB!!

Actual size



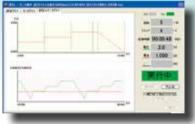
**NEW** 

Power Supply Controller

**PIA4850** 

Sequence control & data logging!

## With Wavy ...



WAVY Sequence Creation Software
Sequence can be created and edited by drawing with
the mouse or by inputting with a spreadsheet.
A trial version available at our Kikusui website!!

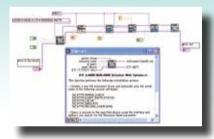
The PIA4850 is a power supply controller with USB interface to control Kikusui DC power supply with TP-BUS.

PAS Series, PWR Series or other models that equips TP-BUS can be digitaly controled by PC, as well as for read-back of output values and status monitoring. It operates using bus power and with its simple system and compact structure, you can use whenever you need with easy setup.

# With **Excel** ... (Visual Basic)



## With LabVIEW ...



- USB 2.0 compatible
- Can be used with Windows Vista/XP/2000.
- Operates using bus power. Requires no AC adapter.
- Bus power operation. No AC adapter required.
- Allows read-back of output values and status monitoring.
- Can control up to 32<sup>11</sup> DC power supplies that equip TP-BUS<sup>2</sup>. (Different power supply models can be combined.) TP-BUS connection can be extended up to 200 m. Ideal for remote monitoring!



Includes a magnet sheet to hold the device in place.
Can be attached directly to the power supply.



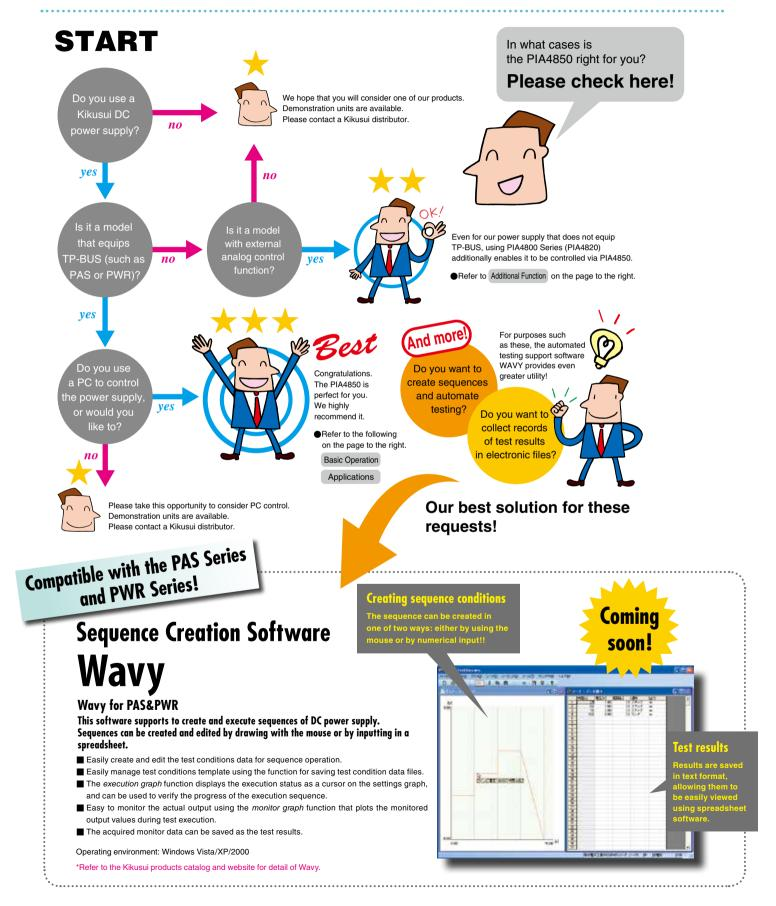
The TP-BUS utilizes a daisy-chain connection. This makes adding power supplies easy and keeps cables neatly together.

- \*1: The maximum controlable units are 31 when the connections include PAM series or PMR series unit.
- \*2: TP-BUS (Twist-Pair BUS) is an original Kikusui interface.



# How does the PIA4850 fit for my application? How many ★ do you get?

PIA4850 recommendation chart by the DC power supply type and its application



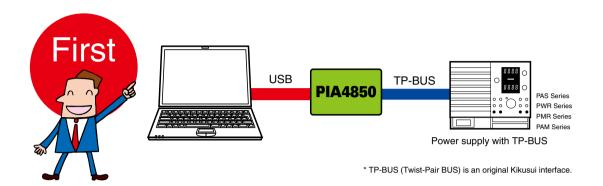


# The convenience of USB and the expandability of TP-BUS give a tremendous boost to the potential of DC power supplies.

Proposed set-ups of the PIA4850 < Basic Operation / Applications / Additional Function>

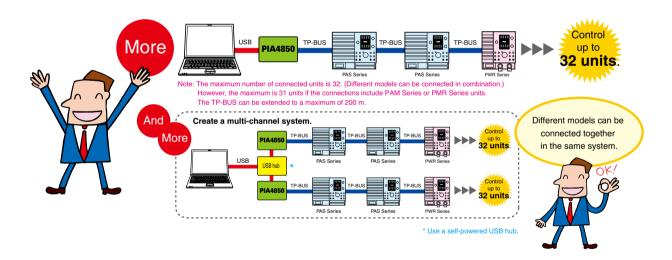
**Basic Operation** 

Simple is best! For simple and straightforward operation.



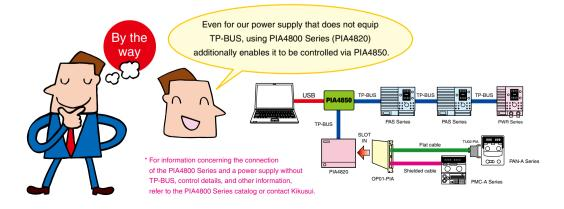
## **Applications**

For controlling multiple power supplies (even different models) together.



## **Additional Function**

For connecting an external analog control-type power supply (without TP-BUS).



#### ● Control Description ○: Controllable ×: Incontrollable

DC Power Supply Series	PAS	PWR	PAM	PMR
Output voltage setting	0	0	0	0
Output current setting	0	0	0	0
Query for output voltage setting value	0	0	×	×
Query for output current setting value	0	0	×	×
Output voltage value read-back	0	0	0	0
Output current value read-back	0	0	0	0
Designation/Query of output channel number	×	×	×	0
Designation of output channel number to display	×	×	×	0
Overvoltage protection activation point setting	0	0	×	×
Query for overvoltage protection activation point	0	0	×	×
Overcurrent protection activation point setting	0	0	×	×
Query for overcurrent protection activation point	0	0	×	×
Output ON/OFF	0	0	0	0
Power switch shutoff	0	0	×	×
Panel lock ON/OFF	0	0	0	0

Note: For power supply with analog control function, refer to the PIA4800 Series catalog or contact Kikusui.

#### PIA4850 Specifications

Item	Details			
	Connections	The connections given below are possible using the provided TP-BUS connector Expansion unit PIA4820: 4 units can be connected (Extension length: Maximum 200 m, Twist count: 1 time/cm or more)		
TP-BUS	Number of controlled units*	PAS Series : Maximum 32 units PWR Series: Maximum 32 units PAM Series: Maximum 31 units PMR Series: Maximum 31 units		
	Polarity	None		
	Conforming power wiring	Twisted wire: 0.32 mm² (AWG22) Extended length: Maximum 200 m 0.20 mm² (AWG24) Extended length: Maximum 20 m		
USB		Conforms to USB 2.0 specifications, and to USBTMC-USB488 device class specifications.  Communications speed: 12 Mbps (full speed) (High power device (power consumption: 200 m)		
os		Windows2000 Professional (SP4 or later) Windows XP Professional (SP2 or later, 32-bit versions) Vista Home Premium, Business, Ultimate (32-bit versions)		
VISA spe	cifications	Ver. 3.0 or higher		
Operating ambient temperature/Humidity range		0°C to 40°C, 10% rh – 90% rh (No condensation.)		
Storage ambient temperature/ Humidity range		-20°C to 70°C, 10% rh – 90% rh (No condensation.)		
Installation location		Indoors, maximum height 2000 m		
Safety		Conforms to Low-Voltage Directive 73/23/EEC, EN61010-1 Class III, Pollution Degree 2.		
Dimensions/Weight		95W × 58D × 18H mm / Approximately 100 g		
Accessories		USB cable (1 m) TP-BUS connector, TP-BUS cable (1 m) Magnet sheet for fastening the base CD (instruction manual, driver files, sample programs, etc.)		

\*The maximum controlable units are 31 when the connections include PAM series or PMR series unit

#### ■ PIA4850 Q&A

Question	Answer	
Are there restrictions on the power supplies that can be connected?	If the power supplies equip the Kikusui digital interface (TP-BUS), then up to 32 units may be connected. (The maximum is 31 for PMR and PAM units.)	
Is it possible to control power supplies that do not equip TP-BUS?	For power supplies that do not equip TP-BUS, control from the control board (OP01-PIA or OP02-PIA) is possible by connecting the expansion unit (PIA4820).	
Are there restrictions on the PC that is connected?	A PC with a USB interface and running one of the following OS is required.  Win2k Professional (SP4 or later)  Win2k Professional (SP2 or later, 32-bit versions)  Vista Home Premium, Business, or Ultimate (32-bit versions)	
What else is required besides the power supply (with PT-BUS) and PIA4850?	None. Everything is supplied.	
Are there restrictions on the locations where the PIA4850 can be installed?	The unit must be installed within the range of the USB cable. The TP-BUS cable that is connected to the power supply(ies) can be extended to a maximum length of 200 r	
For digital control, is it necessary to perform calibration for the combination with the connected power supply(ies), or to make environment settings?	If the power supply equips TP-BUS, only the node address (identifying number) must be specified. No calibration for the combination is required.	
What kinds of commands are used to perform power control?	The commands vary depending on the power supply that is being controlled. The commands are listed in the instruction manual that was provided with the power supply unit. The instruction manuals can also be viewed at the Kikusui website.	
What is the communications speed? (How much time is required for one command?)	The control time varies depending on the power supply that is being controlled, and also on the number of controlled power supplies and the PC performance. As an example, when controlling one PWR series unit, approximately 100 ms are required in order to send the command and start operation of the device.	
Is it possible to operate devices other than Kikusui VISA?	The PIA4850 conforms to USBTMC specifications. VISA from other companies that include compatible drivers can also be operated. * USBTMC stands for USB Test & Measurement Clas	

#### Required Drivers and Components

Distributor:

		WAVY application software	VB, VBA, VC++ LabVIEW
VISA (includin	g USB-TMC driver)	Required	Required
PIA4800 instrument driver	IVI-COM/C		
	IVI Shared Components	Not required	Required in some cases

• The latest drivers available at the Kikusui website.

# **& KIKUSUI**

### KIKUSUI ELECTRONICS CORPORATION

1-1-3, Higashiyamata, Tsuzuki-ku, Yokohama, 224-0023, Japan Phone: (+81) 45-593-7570, Facsimile: (+81) 45-593-7571, www.kikusui.co.jp

KIKUSUI AMERICA, INC.1-877-876-2807 www.kikusuiamerica.com



2975 Bowers Avenue, Suite 307, Santa Clara, CA 95051 Phone: 408-980-9433 Facsimile: 408-980-9409

KIKUSUI TRADING (SHANGHAI) Co., Ltd. www.kikusui.cn



Room 216, Building 4, No.641, Tianshan Road, Shanghai City, China Phone: 021-5887-9067 Facsimile: 021-5887-9069

■ All products contained in this catalogue are equipment and devices that are premised on use under the supervision of qualified personnel, and are not designed or produced for home-use or use by general consumers. ■ Specifications, design and so forth are subject to change without prior notice to improve the quality. ■ Product names and prices are subject to change and production may be discontinued when necessary. ■ Product names, company names and brand names contained in this catalogue represent the respective registered trade name or trade mark. ■ Colors, textures and so forth of photographs shown in this catalogue may differ from actual products due to a limited fidelity in printing. ■ Although every effort has been made to provide the information as accurate as possible for this catalogue, certain details have unavoidably been omitted due to limitations in space. ■ If you find any misprints or errors in this catalogue, it would be appreciated if you would inform us. ■Please contact our distributors to confirm specifications, price, accessories or anything that may be unclear when placing an order or concluding a purchasing agreement. when placing an order or concluding a purchasing agreement

Printed in Japan Issue:Mar.2008 2008032KCMEC21